

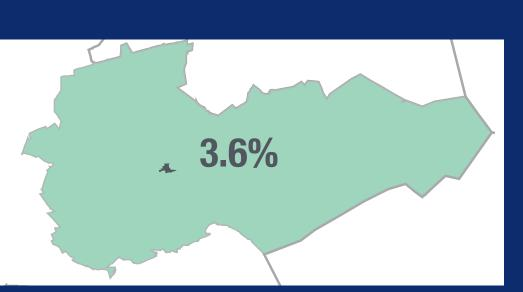
Ward 8 in a nutshell



Size

Ward 8 in comparision to the Stellenbosch population:

(5 683 of 155 733 or 3.6%)



Demographics

Stellenbosch

0 to 14 year olds = 22.8%

15 to **64** year olds 1 = **72.3%**

65 years+ 4.9%

Coloured

= 52.2%

Black Africans = 28.1%

¹Working age population

White 18.5%

Indian/Asian = 0.4% **Employment**

Ward 8

0 to 14 year olds = 1.2% **15** to **64** year olds 1 = **96.0%**

65 years+ 2.7%

¹Working age population

Coloured = 16.0%

Black Africans = 25.2%

White

= 56.7% = 0.9%

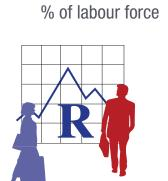
Indian/Asian

% of labour force

% of employed

Stellenbosch

= 84.8% **Employed 5.2%** Unemployed =



Ward 8

Employed Unemployed = 10.4%

= 89.6%

Monthly income % of employed Ward 8

Stellenbosch

R1 601 - R3 200 = 24.4%R801 - R1 600 = 17.1%

R3 201 - R6 400 = **12.4%**



R801 - R1 600 = **36.3%**

R1 601 - R3 200 = 13.9% R3 201 - R6 400 = **14.6%**

Socio-demography

20 years and older Ward 8

Stellenbosch

53.6% No matric 23.5% **Matriculated** 16.3% **Higher education**



5.3% No matric

12.3% **Matriculated** 9.0% **Higher education**

20 years and older

73.5% of respondents indicated that their highest level of education is not applicable

% of households

% of households

% of households Ward 8

Type of dwelling

Stellenbosch

57.3% House or brick/concrete structure

17.3% Informal dwelling/shack in informal/squatter settlement 10.1% Flat or apartment Access to services

83.8% House or brick/concrete structure

% of households Ward 8

Stellenbosch

Electricity

Paraffin

No heating source

67.5% 13.9% 9.6%

Lighting source 92.9% Electricity

7.8% Borehole

91.0% Refuse removal

1400

1200

1000

800

Local authority/private company at least

87.0%

4.7%

Unemployment by ward

Regional/local water scheme

Flush toilets connected to sewerage system or septic tank

once a week Own refuse damp

Heating source

100% **Electricity**

Lighting source

100%

100%

100% Flush toilets connected to sewerage system

Electricity

Refuse removal

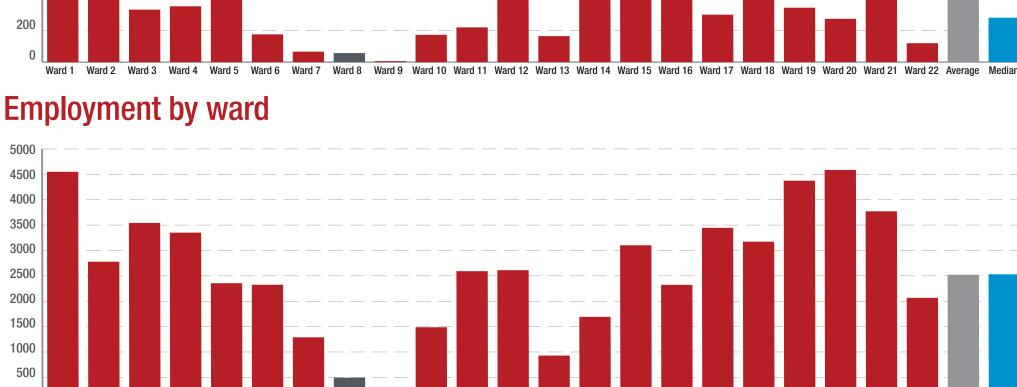
100% Local authority/private company at least once a week

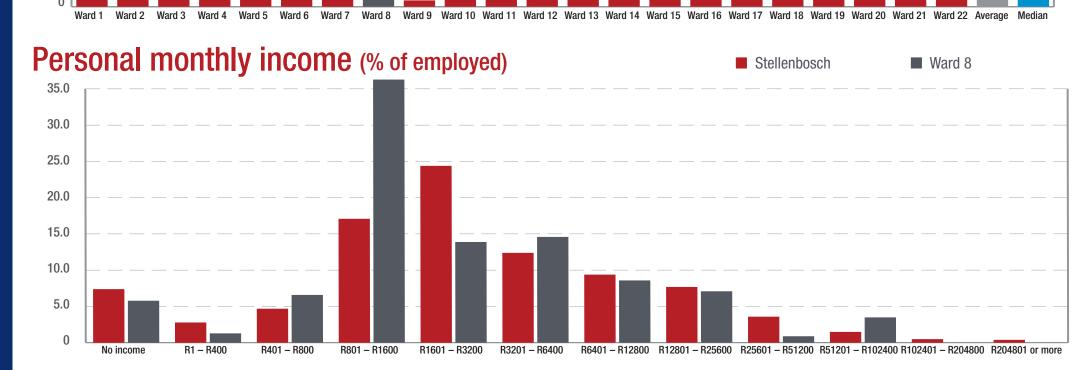
How does Ward 8 compare to other Wards?

²Operated by municipality or other water services provider

Regional/local water scheme

600 400 200





Stellenbosch

Highest level of education attained (% of 20 years and older)

